

June Budget 2021

Mayor Jenny Wilson

June 8, 2021

Presented by Darrin Casper







2021 Budget Goals

- Begin implementing a budget recovery in line with revenue recovery
- Ensure structural balance in 2021 and ongoing
- Prepare County for 2022
- Look to restore ancillary fund balances
- Revisit commitments made by policy makers during the fall budget process







2021 Budget Direction

- Review COVID budget cuts
 - Mayor's goal to review up to 25% of operating cuts in 2021 (50% annualized)
 - Capital project restorations considered for live/safety issues or exigent
- Review exigent requests
- New requests discouraged





Highlights for June 2021

- Salt Lake County economy is strong and with the hardest-hit sectors improving (COVID health restrictions on travel and large gatherings lifted)
- Tax and operating revenues are recovering
- Elected/Department restoration of 10.4% of COVID operating cuts in 2021 and 19.3% annualized
- All funds structurally balanced
- County is well positioned for 2021 and beyond
- American Rescue Plan Act (ARPA) grants are not contained in this budget
- Certified Property Tax Rates not available until approx. June 15th







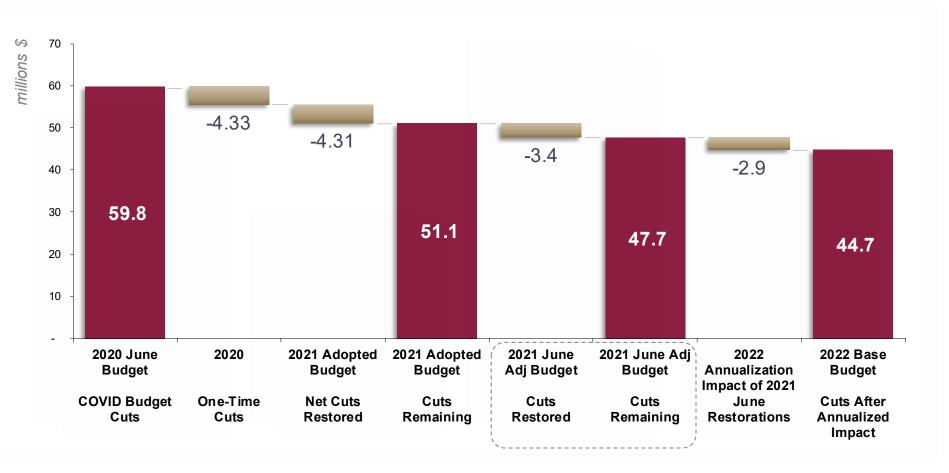
Status of Macro Decisions from 2020

- Hiring Freeze
 - Discontinued in 2021 vacancies still exceed 500 FTEs
- Organizational Reductions
 - Restored \$8.6M in 2021 Adopted Budget
 - Propose to restore \$3.4M additional COVID contra cuts today
- Capital project reductions/delays most still delayed
 - Salt Palace Convention Center and Mountain America Expo Center
 - TRCC
 - Arts & Culture
 - Flood Control and other
- Major fund balance transfer changes remain in place from the Adopted Budget (excluding one-time true-ups)





COVID Budget Cut Summary Proposed Restorations




Note: excludes some prior COVID budgetary actions, including some that had an offsetting operating revenue reduction or one-time revenues...





COVID Budget Cut Summary Operations & Projects Breakdown

millions \$



Note: excludes some prior COVID budgetary actions, including some that had an offsetting operating revenue reduction or one-time revenues...



COVID Budget Cut Restorations

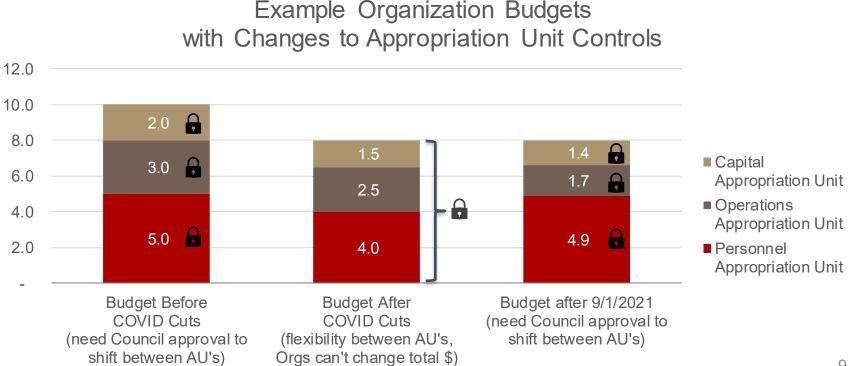
	'21 Adopted Buget: COVID		e 2021 Sestorations	% of Operating Cut Restored	
	Operating Budget Cuts	2021	2022 (Annualization)	2021	2022
Community Services Dept - Countywide Funding Orgs	(4,466,246)	754,670	688,730	16.9%	15.4%
Community Services Dept - TRCC	(6,703,353)			-	-
Community Services Dept - Library	(200,788)				-
Human Services Dept	(4,152,432)	480,403	457,348	11.6%	11.0%
Office of Convention & Visitor Services	(3,926,000)			-	-
Criminal Justice Advisory Council	(25,070)			-	-
Mayor Administration	(373,184)	53,082	67,322	14.2%	18.0%
Regional Development	(471,711)	117,928		25.0%	-
Public Works & Muni Svcs - Emergency Services	(560,521)	46,775	515,326	8.3%	91.9%
Public Works & Muni Svcs - Flood Control	(222,396)	111,198	111,198	50.0%	50.0%
Public Works & Muni Svcs - Fleet Management	(216,823)	8,500		3.9%	-
Administrative Services Dept	(1,935,735)	504,273	393,495	26.1%	20.3%
Human Resources	(190,846)	111,364	50,648	58.4%	26.5%
Mayor's Financial Administration	(191,751)	47,938	47,938	25.0%	25.0%
ESR Fund - Wellness, Fitness Center, Other	(67,444)	12,484	12,484	18.5%	18.5%
Subtotal - Mayor	(23,704,300)	2,248,615	2,344,489	9.5%	9.9%
Assessor	(744,195)	186,049	186,049	25.0%	25.0%
Auditor	(286,046)			-	-
Clerk	(1,000,000)	250,000	250,000	25.0%	25.0%
Council	(257,749)			-	-
District Attorney	(517,992)	465,000		89.8%	-
Justice Courts	(20,000)			-	-
Recorder	(13,382)			-	-
Sheriff	(6,362,468)	171,072	152,472	2.7%	2.4%
Surveyor	(42,868)	5,682		13.3%	-
Treasurer	(95,001)	95,001		100.0%	_
Grand Total	(33,044,001)	3,421,419	2,933,010	10.4%	8.9%





Management Flexibility/Strategies

Propose reinstating Appropriation Unit (AU) controls September 1, 2021









Proposed 2021 June Budget Compensation & Benefits Package

Fall 2020 Commitment to revisit in June 2021

- 1.0% salary increase for General
- 1.0% salary increase for Trades
- Effective 1/1/2021
- Total Salary & Benefits Cost \$2.5M
- Additional Compensation
 - Sheriff Civilian Pay Equity Adjustment \$364K
 - District Attorney prosecutors \$309K





Significant New Requests

in thousands \$

Org	Description	Net Amount	FTE
Parks	Operate Crestwood Pool summer 2021	\$12	
Health	Landfill tipping fee for the homeless encampment cleanups		
пеанн	VW emissions settlement EV charger project	\$89	
Assessor	PUMA system project indirect costs/IT development	\$439	
Clerk	Municipal Elections (\$1.7M Revenue, \$1.7M Expense)	-	
District Attorney	Market adjustment for prosecutors - retention & recruitment	\$309	
	Civilian pay equity adjustment	\$364	
Sheriff	Jail video arraignment expansion	\$519	12
	UPD contract adjustment	(\$501)	
	Solid Waste – D9 Bulldozer – balance sheet purchase	\$1,125	
Public Works	Fleet management software transition to vendor hosting	\$62	
	Solid Waste – 3 requests: cameras, POS software, true-up	\$45	
Golf	Golf cart replacement and facility improvements – from assigned fund balance / balance sheet	\$600	





TRCC Proposed New Requests

in thousands \$

	Northwest Recreation Center Pool Repair	\$300
Exigent Requests	Meadowbrook Golf Course Water Supply	\$1,000
	Spence Eccles Field House Turf Replacement	\$210
New Request	Rose/Yellow Fork/Butterfield Canyon Trails	\$1,197
COV/ID Postaration	Parks Equipment Replacement Fund	\$13
COVID Restoration (capital)	Recreation Equipment Replacement Fund	\$15







- Mayor's Proposed Budget aligns with Advisory Board recommendations
- 34.4% of TRCC revenues to Parks and Recreation Ops
- Proposed ending fund balance \$10.3M

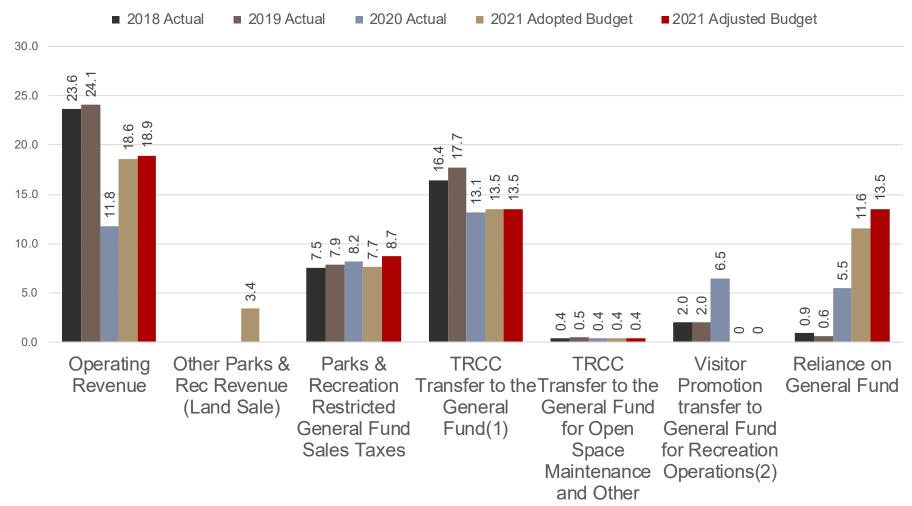
			2021	2021
	2019	2020	Adopted	Jun Adj
(\$M)	Actual	Actual	Budget	Budget
Sales Tax Revenue	45.4	33.5	37.9	40.5
Ending Fund Balance	9.6	13.6	3.1	10.3





Parks and Recreation





(1) TRCC fund transfers to Parks & Recreation operations, currently at the maximum recommended by the TRCC Advisory Board.

(2) Visitor Promotion fund transfer to the General Fund for Recreation operations subsidy.







FTE Changes

June Budget Adjustments

	New County Funding	COVID Cut Restor- ation	Time Limited– Grant Funded	Transfer	Note
Sheriff – Jail	12				Jail video arraignment expansion
Human Services – Indigent Legal Services		1			System Manager, partnership w/ UT Indigent Defense Commission
Human Services – Health		2	2		Environmental Health Technicians and two new grants
Regional Development			1		HCD grant and EPA grant
Mayor Administration			1		HUD Coordinated Entry grant
Parks				2	Outdoor park programming
Recreation				-2	Outdoor park programming
Totals	12	3	4	0	
Total FTE from June Budget Adjustments: 19.00					
Total FTE from Pre-June Interim Budget Adjustments: 3.0					
Total Employee FTE in 2021 Adopted Budget: <u>4,045.37</u>				4,045.37	
Total Employee FTE in June Adjusted Budget: 4,067.37					





Technical Adjustments

- Overhead
- OPEB, ESR, Compensated Absences
- Grants
- Enterprise funds contract revenue & expense
- True-up beginning fund balances to PY actual
- Close out COVID Response Fund 140
- True-up capital projects for PY actual spend (done prior to June this year)
- Transfers and other technical adjustments







Fund Balance Transfer Changes

From Fund	To Fund	For	Change (\$K)
General Fund	COVID Response Fund	Close out/Consolidate with the General Fund	19,493
	Health Fund	Operations subsidy	(8,000)
	Grant Fund	Grant programs	150
	Grant Fund	Housing funds from CJS to BHS (Pre-June Interim Adjustment)	47
Health Fund	Public Health Center Fund	HHW Building Project (Pre-June Interim Adjustment)	89
Bond Debt Service- Millcreek SID Fund	Public Works & Other Services Fund	Public Works Ops Contract City Subsidy	242
STR 2020 Bond Projects Fund	STR 2020 STH Debt Service Fund (F414)	Reduce transfer to the amount needed for 2021 debt service and accumulate reserve for future debt payments	(3,787)







COVID-19 Response

- New Fund 145: ARPA Fund
- \$225M (\$112.7M received 6/6/2021)
- Timeline of appropriations after June, prior to November for first take

Eligible Uses	Description
Support Public Health Response	Funding of mitigation efforts, medical expenses, behavioral healthcare, and certain public health and safety staff.
Address Negative Economic Impacts	Respond to economic harms to workers, families, small business, impacted industries, and public sector.
Revenue Replacement	Use replacement of lost revenue to provide "Government Services".
Premium Pay for Essential Workers	Those or who have and/or will bear the greatest health risk during critical in- person Covid work.
Water & Sewer infrastructure	Necessary investment to improve access to clean drinking water and to invest in wastewater and stormwater infrastructure.
Broadband Infrastructure	Expenditures to provide unserved or underserved locations with new or improved broadband internet access.





2021 Ending Fund Balances

\$M	Original Adopted Budget		June Adjusted Budget*		Change	
φινι	Budget	Projection	Budget	Projection	Budget	Projection
General	64.9	84.9	79.7	99.7	14.8	14.8
Flood Control	1.4	1.6	2.0	2.2	0.6	0.6
Health	13.2	14.2	9.3	12.6	(3.9)	(1.6)
Planetarium	0.4	0.5	1.3	1.4	0.9	0.9
Tax Admin	4.1	4.7	4.5	5.0	0.4	0.3
Library	6.3	6.5	7.2	7.4	0.9	0.9
TRCC	3.1	3.1	10.3	10.3	7.2	7.2

* Certified tax rates are not yet available, so property tax revenues have not been updated in the budget 19





2021 Structural Increases to Countywide Tax Funds (Ongoing Expenses and Revenues)

Fund	Revenue	Expense	Net Impact to Fund Balance
General	\$13.5	\$9.6	\$3.9
Flood Control	-	0.3	(0.3)
Health	-	1.1	(1.1)
Planetarium	-	0	000
Tax Admin	-	0.6	(0.6)
Total	13.5	11.3	2.2





2021 Financing Plans

- Library Lease/Revenue bond
 - Amount estimated at \$25 M
 - Timing to be determined, issuance is in process
- No TRANs for 2021 due to federal cash







- All funds are balanced
- Net appropriations at approximately \$1.5 B
- We recommend ratifying all previously approved interim budget adjustments for formal adoption
- Certified tax rates not available until approximately June 15th
- Next Steps
 - Monthly revenue reporting to continue
 - Track structural balances
 - Look for further restoration in October







Mayor's Proposed Budget, including this presentation is available online:

http://slco.org/mayorfinance/budget/2021-budgetinformation/







